

LANDMARKCERAMICS



"Precious" is gathering of porcelain tile collections that interpret precious and elegant materials. Prestigious, pure, enchanting, the surface meets contemporary and classic architectures exalting their style and elegance. The decorative power of the graphics and colors ensures impressive results for breathtaking projects.

A new landmark in the ceramic industry

Landmark ceramics is an American company, based in Tennessee that has set out to research, manufacture and sell top quality porcelain ceramics in North America, taking advantage of the proven experience of the Gruppo Concorde, an international leader in the sector. Technological innovation, market presence, attention to detail, the welfare of people and the environment, efficient service and a thorough product range make Landmark a new benchmark in the North American market for those who are looking for a reliable partner for any building and architecture project using US made top quality porcelain tiles.

CHARMEEVO LUXURY EVOLUTION Charme Evo is the natural evolution of marble-effect tile floors and walls, skillfully crafted in the highest quality porcelain. This exclusive range of carefully selected precious marble creates exclusive modern areas. Stunning graphics and the natural feel of the tiles confer a precious quality to interior design projects.



Preciousmarble
inspiration





The ceramic marble of Charme Evo brings a distinctive style and elegance to contemporary architecture.

Each unique solution is achieved through an elegant play of veining and the realism of detail. Where elegance meets performance

Produced from porcelain of the highest quality with its superior performance, Charme Evo is the ideal solution for decorating the walls and floors of residential and commercial areas. The impressive effect of Charme Evo extends to the exterior areas by introducing 20mm tiles designed for outdoor spaces. This is an additional benefit when designing settings that flow form the indoors to the outdoors with continuity in color.

PROJECT INDOOR FLOOR DESIGN Charme Evo Calacatta Black - 24"x24" Charme Evo Michelangelo Extra White - 24"x48" OUTDOOR FLOOR DESIGN Frontier20 Michelangelo Extra White (20mm) - 24"x24" Charme Evo Michelangelo Extra White - 24"x48" Charme Evo Calacatta Black Mosaic D - 12"x10" Charme Evo Calacatta Black - 24"x24"



Impeccable **excellence**





Placed on walls and floors, the **natural veining** typical of marble is enhanced by elegant mosaics, selected to create highly distinctive and unique areas. By including decorative elements with the **expert use** of **small**, beautiful tesserae, the design acquires an additional layer of expression and greater freedom of composition. Charme Evo's entire artistic proposition draws on the decorative graphics of marble, heightening the effect through modern shapes and forms, including hexagon and herringbone patterns.













The graphical artistry of Charme Evo evokes precious marble, replicating the natural depth of each feature, at its most impressive in the 24"x48" format tiles. Charme Evo is a masterly balance between modernity and elegance and the ideal solution for walls and floors in **contemporary settings**. Each marble element features different colors and veining in a combination of outstanding beauty that works perfectly even on larger surfaces.







Natural **luxury**



Precious **experience**

Charme Evo imparts a precious contemporary feel to walls and floors, exquisitely mirrored in the selection of exclusive materials. This impact increases when different sizes and colors are cleverly combined and emphasized by the deft use of elegant mosaics.



Unequivocal style





Monochrome palette

Charme Evo produces outstanding marble-effect porcelain tiles in a range that combines the beauty of marble veining with the most advanced technical performance to create a product that is ideal for commercial spaces and striking contemporary projects. The collection includes a chromatically coordinated range of decorative elements to adorn marble-look tiles and to add a special touch to an interior design project.











Valuable

Beauty, wellness and safety are intrinsically linked in the design of outdoor areas. With its 20mm version, Charme Evo is the ideal solution for designing spaces with a **superb** technical performance, where safe, anti-slip surfaces are matched by the highest level of aesthetic quality. The range of 20mm tiles includes many **special** elements that can give a finishing touch to any design project.

25

suggestions







Wellness and safety without compromising the aesthetics

PROJECT

Frontier20 Michelangelo Extra White - 24"x24"

Frontier20 Michelangelo Extra White Pool Grid - 6"x24" Frontier20 Michelangelo Extra White Grid Corner - 6"x24" Frontier20 Michelangelo Extra White Coping - 24"x13"

Frontier20 Michelangelo Extra White Coping Corner - 24"x13"

Charme Evo Michelangelo Extra White - 24"x48"

CHARME EVO

COLORED BODY PORCELAIN TILE - Rectified Monocaliber





















Safety/Durability

















MATT FINISH


COLORED BODY PORCELAIN TILE - Rectified Monocaliber

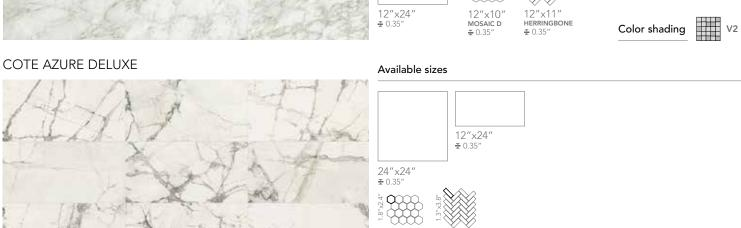
MATT FINISH

MICHELANGELO EXTRA WHITE

CHARME EVO

Available sizes FRONTIER20 24"x48" ₹ 0.35"/9 mm 24"x24" 24"x24" **±** 0.35" ₹ 0.8"/ 20 mm 12"x24" 12"x11"





MOSAIC D

12"x11"

₹ 0.35"

HERRINGBONE



The color of tiles printed in this catalog may differ from actual tiles. Tile color reproductions in this catalog are representative only. Slight tone and shade variations are inherent in porcelain tiles. Before selecting a color, we recommend that you contact your local representative, who will provide you with a sample piece of the requested tile.

This porcelain tile product is manufactured with a V2 shade variation. Remember that the amount of color as well as the texture of each piece may vary from tile to tile. Inspect the product immediately upon delivery and select tiles from many boxes during installation to minimize and blend any possible color difference.



Color shading

COLORED BODY PORCELAIN TILE - Rectified Monocaliber

MATT FINISH



Michelangelo Extra White Mosaic D 1.8"x2.4" 12"x10"



Calacatta Black Mosaic D 1.8"x2.4" 12"x10"



Renoir Plus Mosaic D 1.8"x2.4" 12"x10"



Mosaic D 1.8"x2.4"



Cote Azure Deluxe Mosaic D 1.8"x2.4" 12"x10"





Michelangelo Extra White Herringbone 1.3"x3.8" 12"x11"



Calacatta Black Herringbone 1.3"x3.8"



Renoir Plus Herringbone 1.3"x3.8" 12"x11"



Pearl Grey

12"x10"

Pearl Grey Herringbone 1.3"x3.8" 12"x11"



Cote Azure Deluxe Herringbone 1.3"x3.8" 12"x11"



₹ 0.35"

TRIM TILES

MATT FINISH

	COVE BASE	BULLNOSE
	6"x12"	3"×24"
MICHELANGELO EXTRA WHITE	•	•
CALACATTA BLACK	•	•
RENOIR PLUS	•	•
PEARL GREY	•	•
COTE AZURE DELUXE	•	•

RECOMMENDED USE

Charme Evo is recommended for indoor floors, walls, countertops, and outdoor walls in commercial and residential application. The use of Charme Evo, with exception of Frontier20 Michelangelo Extra White 24"x24" (20mm), is not recommended for outdoor application or horizontal exterior surfaces. Landmark recommends an offset no greater than 30%, if a staggered pattern is required for tiles of 20" inches or longer. Landmark recommends the use of leveler for a proper installation.

CARE AND MAINTENANCE

Do not apply any wax or sealer to the product after installation. Regular cleaning is the best way to keep Charme Evo tiles looking good. Use clean, hot water (add household cleaner for more aggressive cleaning). Rinse thoroughly and dry with a soft cloth to prevent water spots. Please visit Icusa.com. For further information regarding the care and maintenance of Landmark products.

WARRANTY

Landmark guarantees that its products will meet or exceed the performance specifications set out in ANSI A137.1- 2012 and in the performance specifications section of the Landmark general catalog. For more information, please visit our website at Icusa.com.

PHYSICAL PROPERTIES	TEST ASTM	NORTH AMERICAN STANDARD A137.1*	RESULTS
Water absorption *	C373	≤ 0.5%	COMPLY WITH ANSI A137.1
DCOF Average dynamic coefficient of friction **	BOT 3000 test	≥ 0.42	≥ 0.42
Resistance to freeze/thaw cycling *	C1026	As reported	RESISTANT
Warpage (edge)	C485	Warpage ± 0.4% or ± 0.05 in	COMPLY WITH ANSI A137.1
Warpage (diagonal)	C485	Warpage ± 0.4% or ± 0.07 in	COMPLY WITH ANSI A137.1
Wedging	C502	± 0.25% or ± 0.03 in	COMPLY WITH ANSI A137.1
Chemical resistance	C650	As reported	UNAFFECTED
Breaking strength	C648	250 lbf or greater	COMPLY WITH ANSI A137.1
Thickness	C499	Range: 0.04 in	COMPLY WITH ANSI A137.1

- * Average values referred to our production and related to the matt finish of the product.
- ** As far as values relating to the matt finish of the product and to tests carried out by certified external laboratories whose results are availble upon request at Headoffice, we are willing to check the lot you are interested in purchasing.
- Be sure to use tiles belonging to the same caliber.
- Test results are available on request.
- Landmark tiles can be slippery when wet. We recommend to make sure that the surface is always dry.
- The information provided can be subject to change. Please refer to Icusa.com for the latest, most accurate and up-to-date information.















Landmark Ceramics - UST, Inc. 1427 N. Main Street Mount Pleasant, TN 38474

Tel. 931.325.5700

LEARN MORE ABOUT