





"Natural" is a gathering of porcelain tile collections that are inspired by different natural stones. Amazing surfaces for floors and walls that recall the shades of the natural material enhancing architecture and design with character and intense elegance. The excellent technical characteristics of Landmark porcelain tile guarantees optimal performance in every intended use both residential and commercial.

A new landmark in the ceramic industry

Landmark ceramics is an American company, based in Tennessee that has set out to research, manufacture and sell top quality porcelain ceramics in North America. Technological innovation, market presence, attention to detail, the welfare of people and the environment, efficient service and a thorough product range make Landmark a new benchmark in the North American market for those who are looking for a reliable partner for any building and architecture project using US made top quality porcelain tiles.



explore

BEYOND DESIGN BOUNDARIES


A REFINED COLLECTION THAT REPRODUCES THE TIMELESS ELEGANCE OF THE REAL QUARTZITE STONE OOK AND THE BEAUTY OF NATURE AT THE SAME TIME

MULTIPLE TYPES OF QUARTZITES, FROM AROUND THE WORLD, ARE SKILLFULLY BLENDED TOGETHER TO ENHANCE THE APPEAL OF EVERY ENVIRONMENT WITH THEIR PUREST QUARTZITE STONE EFFECT.

Anidea is salvation by imagination. F.L. Wright

EMBARK ON AN EXPLORATION OF A NEW ARCHITECTURAL DIMENSION. DISCOVER HOW A PATTERN OF DELICATE VEINS AND SOFT SHADES ENLIGHTEN A NEW WAY OF DESIGN WHERE NATURAL QUARTZ ELEMENTS MERGE WITH CONTEMPORARY SPACES. PURE NATURE BECOMES THE MAIN CHARACTER IN EVERY INDOOR AND OUTDOOR PROJECT, FOR COMMERCIAL AND RESIDENTIAL APPLICATIONS, FOR BOTH WALL AND FLOOR INSTALLATION.















EXPLORE ALLOWS COORDINATED QUARTZITE TOTAL LOOK SOLUTION FOR BOTH FLOOR AND WALL APPLICATIONS. THANKS TO ITS REFINED COLOR PALETTE OF SMOOTH TONES AND VEINED GRAPHIC SURFACE, IT ENHANCES THE WARMTH OF EVERY SPACE AND GIVES INFINITE SOLUTIONS TO DECORATE WITH CONTEMPORARY MOSAICS AND TRIDIMENSIONAL PORCELAIN VENEERS.













e \ \ pect

the most appealing 3D stone decorative effect with porcelain veneers





EXPLORE ALLOWS YOU TO GIVE A NATURAL AND ELEGANT APPEAL TO ANY SPACE, IN TOTAL SAFETY, THANKS TO THE INCREDIBLE OFFERING OF SURFACES AMID WHOSE THERE IS THE SPECIAL GRIP FINISH, ABLE TO FIT IN ANY SPACE INDOOR AND OUTDOOR WHEREVER AN ANTI-SLIP PERFORMANCE IS REQUIRED.

Architecture ing else.









PROJECT
FLOOR DESIGN
Explore Everest Dark - 24"x24" - 12"x24"
Explore Everest Dark Mosaic A - 12"x12"
WALL DESIGN
Explore Everest Dark - 12"x24"



e cel in safety with grip finish tiles







PROJECT
FLOOR DESIGN
Explore Everest Dark - 24*x24*
WALL DESIGN
Explore Everest Dark Mosaic D - 12*x10*
WASHBASIN Made.In Liberty Black - 12"x24"



e press
your creativity with
porcelain mosaics



EXPLORE IS THE SYNTHESIS BETWEEN THE MOST CONTEMPORARY DESIGN, SUPERIOR TECHNICAL PERFORMANCES AND A PRECIOUS NATURAL EFFECT. IN ADDITION, IT IS AVAILABLE IN A BROAD RANGE OF SIZES, ALL PERFECTLY SQUARED, RECTIFIED AND MODULAR AMONG EACH OTHER, ALLOWING MULTI-SIZE INSTALLATIONS, TO CREATE DYNAMIC AND GEOMETRIC PATTERNS THAT PERFECTLY FIT IN EVERY RESIDENTIAL AS WELL AS ANY COMMERCIAL HIGH FOOT TRAFFIC AREA, WHEREVER HIGH DURABILITY AND RESISTANCE ARE REQUIRED THANKS TO THE SUPERIOR TECHNICAL CHARACTERISTICS OF LANDMARK PORCELAIN.











PROJECT
FLOOR DESIGN
Explore Arctic White - 24"x48" - 24"x24" - 12"x24" FLOWERBED Explore Everest Dark - 24"x24" - 12"x24"



e \ pose innovative multi size patterns





If you invest in beauty it will remain all the days of your life. F.L. Wright

SMOOTH AND NATURAL GRAPHICS, INSPIRED BY THE NOBLEST SELECTION OF QUARTZITE AROUND THE WORLD, DESIGN AN EXCLUSIVE AND REFINED ENVIRONMENT, THANKS TO THEIR PURE AND BALANCED SHADES. EXPLORE MEANS A COMPLETE COLOR PALETTE FOR TIMELESS BEAUTY IN ALL CONTEMPORARY SPACES, FURTHER ENRICHED AND ENHANCED BY THE PRECIOUS MOSAIC SHAPE RANGE OFFERING, AVAILABLE EITHER IN THE TRADITIONAL SQUARED SHAPE OR IN THE FANCY HONEYCOMB ALTERNATE.











e \ periment

the exclusiveness of a precious decorative accent made with porcelain mosaic





A WIDE SELECTION OF SIZES OFFERS MULTIPLE OPTIONS FOR STYLISH INSTALLATIONS IN TOP-CLASS APPLICATIONS ON BOTH FLOORS AND WALLS. MOREOVER, THE AVAILABILITY OF COORDINATED PORCELAIN PAVERS AND GRIP FINISH TILES MULTIPLY THE VERSATILITY OF EXPLORE, MAKING IT PERFECT ALSO TO TRANSITION THE SAME LOOK FROM INDOOR TO OUTDOOR, FOR STUNNING TOTAL LOOK DESIGNS, WHERE CONTINUITY IN&OUT IS REQUIRED.

and architecture is the mirror of life.









PROJECT FLOOR DESIGN Explore Star Grey - 12"x24"
WALL DESIGN


Veneer World Urban Ledgestone Explore Volcanic Balck - 6"x24"

FLOWERBED
Explore Arctic White - 12"x24"



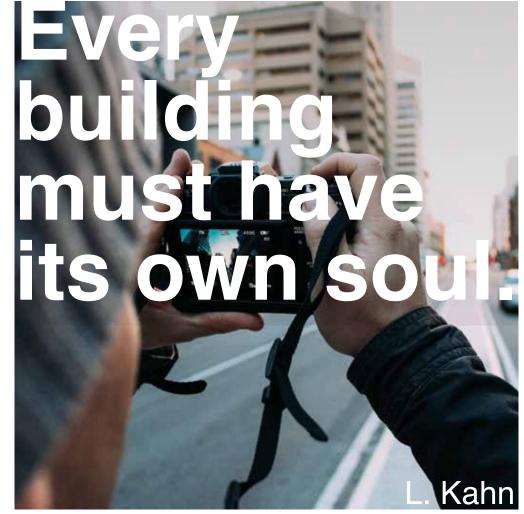
e \ pand your horizons and design total look spaces









THE AVAILABILITY OF COORDINATED PORCELAIN PAVERS FROM FRONTIER20 COLLECTION FURTHER ENRICHES THE VERSATILITY OF EXPLORE, MAKING IT A PERFECT FIT FOR 360 APPLICATIONS, WHEREVER A CLEAN AND ARCHITECTURAL QUARTZITE LOOK IS REQUIRED, WHETHER IN RESIDENTIAL OR COMMERCIAL AREAS, FOR BOTH INDOOR AND OUTDOOR, AND FOR FLOORS AND WALLS.











➤ EXPLORE

PROJECT
OUTDOOR FLOOR DESIGN
Frontier20 Star Grey - 24*x48*
Frontier20 Star Grey - 12*x48*
Frontier20 Star Grey - 24*x24*
Frontier20 Star Grey - 12*x24*
Frontier20 Star Grey - 12*x12*
Frontier20 Arctic White - 12*x48*













PROJECT
OUTDOOR FLOOR DESIGN
Frontier20 Arctic White - 24"x48"

Frontier20 Arctic White - 12"x48" Frontier20 Arctic White - 24"x24" Frontier20 Arctic White - 12"x24" Frontier20 Arctic White - 12"x12"

OUTDOOR POOL DESIGN Frontier20 Arctic White Linear Cover Drain Set -

Frontier20 Arctic White Coping Rectified - 12"x24"









PROJECT
FLOOR DESIGN
Frontier20 African Beige - 24*x48*
Frontier20 African Beige - 12*x48*
Frontier20 African Beige - 24*x24*
Frontier20 African Beige - 12*x24*
Frontier20 African Beige Riser - 8*x24*
Frontier20 African Beige Riser - 8*x24*
Frontier20 Soul Walnut - 12*x48*











PROJECT
FLOOR DESIGN
Frontier20 Star Grey - 24*x48*
Frontier20 Star Grey - 12*x48*
Frontier20 Star Grey - 24*x24*
Frontier20 Star Grey - 12*x24*
Frontier20 Star Grey - 12*x12*
FIRE PIT DESIGN
Frontier20 Star Grey - 12*x48*







VENEER WORLD COORDINATED PORCELAIN VENEERS

EXPLORE ALSO REPRODUCES THE SOFT VEINING PATTERN OF THE NATURAL QUARTZ STONE OVER 3D URBAN LEDGESTONE PORCELAIN VENEERS. MADE OF LISTELS REGULAR AND UNIFORM IN HEIGHT, CHARACTERIZED BY A SMOOTH AND REFINED SURFACE FINISH, URBAN LEDGESTONE IS IDEAL FOR WALL COMPOSITIONS TO FIT ANY CONTEMPORARY ARCHITECTURAL ENVIRONMENTS, BOTH COMMERCIAL AND RESIDENTIAL, NO MATTER INDOOR OR OUTDOOR, WHEREVER THE TRADITION OF STONE VENEERS MEETS THE ELEGANCE OF A CLEAN LOOK AND A MODERN DESIGN.













PROJECT
FLOOR DESIGN
Frontier20 Travertine Cross Cut Silver - 24"x24"
WALL DESIGN
Veneer World Urban Ledgestone Explore Star Grey - 6"x24"











PROJECT WALL DESIGN

Veneer World Urban Ledgestone Explore African Beige - 6"x24"




e \ perience total porcelain quartzite look







PROJECT
OUTDOOR FLOOR DESIGN
Frontier20 Michelangelo Extra White - 24*x48*
Frontier20 Michelangelo Extra White Riser - 6*x48*
WALL DESIGN
Veneer World Urban Ledgestone Explore Volcanic Black - 6*x24*











PROJECT WALL DESIGN

Veneer World Urban Ledgestone Explore Arctic White - 6"x24"



e \alt every project with in and out solutions





explore

COLORED BODY PORCELAIN TILE

MATT & GRIP FINISH

SUSTAINABILITY



RECYCLABLE

Tiles can be recycled inside the production process when not fired yet, or once they have finished their life-cycle can be used as compact base material on the contrary many plastic base material such as vinyl cannot.

SUSTAINABILITY



FLOOR HEAT FRIENDLY

HEALTH



PREVENT BACTERIA GROWTH

Tile is completely inhospitable to bacteria. That means no mold or mildew, and a healthier home for you

HEALTH



ZERO FORMALDEHYDE

Formaldehyde is known to lead to an increased incidence of asthma.
Tile has zero formaldehyde.

SUSTAINABILITY

SUSTAINABILITY



ECO-FRIENDLY AND SAFE

SUSTAINABILITY

SUSTAINABILITY



ENERGY EFFICIENT

Tile's inherent thermal mass reduces peak heating and cooling, which helps moderate temperature swings in your home.

.



COST SAVING
OVER TIME

Thanks to its long service life and easy maintenance, porcelain tile is very cost effective over time when compared to flooring products that need to be replaced more frequently.

-



HEALTH

HEALTH

VOC √ &PVC ZERO ALLERGENES

ZERO PVC

ZERO VOC

Tile is completely PVC and VOC (volatile organic compound) free th means a healthier home for you.

Tile is both hard and impervious therefore inhospitable to dust mites, bacteria, fungi, mold and other irritants



HEALTH

ZERO SMOKE DEVELOPMENT

Tile never gives off toxic fumes, even when exposed to fire.

- Trans.



HEALTH

PLASTIC FREE

Tiles are free from any PBM (Plastic Base Material) materials used in vinyl and LVT. HEALTH



NATURAL INGREDIENTS

Tile is made of clays and other naturally-occuring minerals and does not contain chemicals with potential adverse health effects (pvc, voc, formaldehyde, plastic etc...)

SAFETY/DURABILITY



RESISTANT TO ACID

SAFETY/DURABILITY



DOESN'T BEND

Tile is hard and compact.

EASY CARE



STAIN RESISTANCE SAFETY/DURABILITY



SCRATCH AND DENT RESISTANT

Tile is strong, hard and resistant to most type of scratches. Tile also, being an extremely dense material, doesn't fear any denting damage, like many others flooring materials do.

-9"



SAFETY/DURABILITY

WATER PROOF

Tile is very compact and impervious therefore doesn't absorb. With tile you'll never have to worry about water.

SAFETY/DURABILITY



PET FRIENDLY

Tile is both dog and cat scratch proof.

EASY CARE



EASY TO KEEP CLEAN

SAFETY/DURABILITY



FADE AND UV RESISTANT

SAFETY/DURABILITY



FIRE PROOF

Tile doesn't burn, melt or give off toxic fumes when exposed to fire.

SAFETY/DURABILITY



RESISTANT TO FROST

ile is snow and ice proof.

VERSATILITY

FLOOR AND WALL

Tile is ideal for both floor and wall application indoo and outdoor.


72

explore

ARCTIC WHITE

COLORED BODY PORCELAIN TILE - Rectified Monocaliber





AFRICAN BEIGE





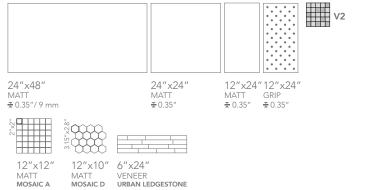
EVEREST DARK

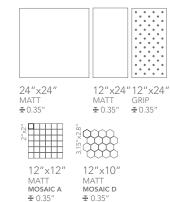


MATT & GRIP FINISH

V2

Color shading Available sizes Available sizes Color shading





The color of tiles printed in this catalog may differ from actual tiles. Tile color reproductions in this catalog are representative only. Slight tone and shade variations are inherent in porcelain tiles. Before selecting a color, we recommend that you contact your local representative, who will provide you with a sample piece of the requested tile.

This porcelain tile product is manufactured with a V2 shade variation. Remember that the amount of color as well as the texture of each piece may vary from tile to tile. Inspect the product immediately upon delivery and select tiles from many boxes during installation to minimize and blend any possible color difference.

Color Shading

₹ 0.35"





₹ 0.35"

₹ 0.35"





MATT FINISH

COLORED BODY PORCELAIN TILE - Rectified Monocaliber

MATT & GRIP FINISH

VOLCANIC BLACK



Available sizes

Color shading

V2



24"x24" MATT ₹ 0.35"/9 mm

12"x24" ₹ 0.35"



MOSAIC A ₹ 0.35"

76

₹ 0.35"





MATT VENEER
MOSAIC D URBAN LEDGESTONE

₹ 0.35"

TRIM TILES

MATT FINISH

		IVIAIIIIIVISII		
	COVE BASE	BULLNOSE		
	6"x12"	3"×24"		
ARCTIC WHITE	•	•		
AFRICAN BEIGE	•	•		
STAR GREY	•	•		
EVEREST DARK	•	•		
VOLCANIC BLACK	•	•		

Arctic White Mosaic A 2"x2" 12"x12"



Arctic White Mosaic D 3.15"x2.8" 12"x10"

VENEER



African Beige Mosaic A 2"x2" 12"x12"



African Beige Star Grey Mosaic D 3.15"x2.8" Mosaic D 3.15"x2.8" 12"x10" 12"x10"



Everest Dark Star Grey Mosaic A 2"x2" Mosaic A 2"x2" 12"x12" 12"x12"



Everest Dark Mosaic D 3.15"x2.8" 12"x10"



Volcanic Black Mosaic A 2"x2" 12"x12"



Volcanic Black 12"x10"



Mosaic D 3.15"x2.8"

PORCELAIN VENEERS

MATT FINISH



Arctic White Urban Ledgestone 6"x24" *****



African Beige Urban Ledgestone 6"x24" *****



Star Grey Urban Ledgestone 6"x24" *



Volcanic Black Urban Ledgestone 6"x24" *



77

PORCELAIN VENEERS TRIMS

MATT FINISH

	CORNER **	SMART CORNER **		
	C A B	B		
	$\mathbf{A} = 20.5'' \mid \mathbf{B} = 6'' \mid \mathbf{C} = 2.75''$	$\mathbf{A} = 20.5'' \mid \mathbf{B} = 6'' \mid \mathbf{C} = 2.75''$		
ARCTIC WHITE	•	•		
AFRICAN BEIGE	•	•		
STAR GREY	•	•		
VOLCANIC BLACK	•	•		

* Nominal Size: 5.8"x24" | ** Nominal Size: 20.5"x5.8"x2.75"

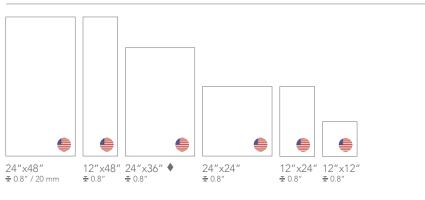
COLORED BODY PORCELAIN PAVERS - Rectified Monocaliber

MATT FINISH

ARCTIC WHITE



Available sizes



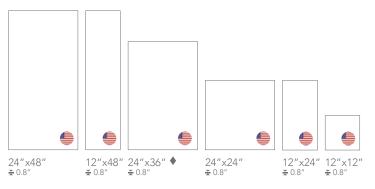
Color shading



AFRICAN BEIGE



Available sizes



Color shading



The color of pavers printed in this catalog may differ from actual pavers. Paver color reproductions in this catalog are representative only. Slight tone and shade variations are inherent in porcelain pavers. Before selecting a color, we recommend that you contact your local representative, who will provide you with a sample piece of the requested paver.

This porcelain paver product is manufactured with a V2 shade variation. Remember that the amount of color as well as the texture of each piece may vary from paver to paver. Inspect the product immediately upon delivery and select pavers from many boxes during installation to minimize and blend any possible color difference.

♦ NOTE: 24"x36" is sold as mix (24"x36" + 12"x24") along with 12"x24". The two sizes are palletized on the same pallet and sold together.

Color Shading









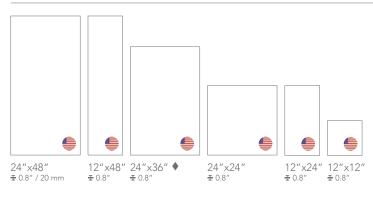
COLORED BODY PORCELAIN PAVERS - Rectified Monocaliber

MATT FINISH

STAR GREY



Available sizes



Color shading





COLORED BODY PORCELAIN TILE - Rectified Monocaliber

MATT & GRIP FINISH

RECOMMENDED USE

Explore matt finish is recommended for indoor floors, walls, countertops, and outdoor walls in commercial and residential applications. The use of Explore matt finish is not recommended for outdoor floors (for that application use Grip finish or Frontier20). Landmark recommends an offset no greater than 30%, if a staggered pattern is required for tiles of 20" inches or longer. Landmark recommends the use of leveler for a proper installation.

CARE AND MAINTENANCE

Do not apply any wax or sealer to the product after installation. Regular cleaning is the best way to keep tiles looking good. Use clean, hot water (add household cleaner for more aggressive cleaning). Rinse thoroughly and dry with a soft cloth to prevent water spots. Please visit Icusa.com. For further information regarding the care and maintenance of Landmark products.

WARRANTY

Landmark guarantees that its products will meet or exceed the performance specifications set out in ANSI A137.1- 2012 and in the performance specifications section of the Landmark general catalog. For more information, please visit our website at Icusa.com.



COLORED BODY PORCELAIN - Rectified Monocaliber

PHYSICAL PROPERTIES	TEST ASTM	NORTH AMERICAN STANDARD A137.1-/ A137.3-	PORCELAIN TILES (REF A137.1)	PORCELAIN GRIP TILES (REF A137.1)	PORCELAIN PAVERS FRONTIER20 (REF A137.3)	PORCELAIN VENEERS VENEER WORLD (REF A137.1)
			RESULTS	RESULTS	RESULTS	RESULTS
Water absorption *	C373	≤ 0.5%	COMPLY WITH ANSI A137.1	COMPLY WITH ANSI A137.1	COMPLY WITH ANSI A137.3	COMPLY WITH ANSI A137.1
DCOF Average dynamic coefficient of friction **	ANSI A.326.3	As reported	IW - Interior, Wet	EW - Exterior, Wet	EW - Exterior, Wet	NOT APPLICABLE
Skid Resistance	EN 16165 (EX DIN 51097)	-	-	A+B+C	A+B+C	NOT APPLICABLE
	EN 16165 (EX DIN 51130)			R11	R11	
Resistance to freeze/thaw cycling *	C1026	As reported	RESISTANT	RESISTANT	RESISTANT	RESISTANT
Resistance to thermal shock	C484	As reported	RESISTANT	RESISTANT	RESISTANT	RESISTANT
Warpage (edge)	C485	Warpage ± 0.4% or ± 0.05 in	COMPLY WITH ANSI A137.1	COMPLY WITH ANSI A137.1	COMPLY WITH ANSI A137.3	COMPLY WITH ANSI A137.1
Warpage (diagonal)	C485	Warpage ± 0.4% or ± 0.07 in	COMPLY WITH ANSI A137.1	COMPLY WITH ANSI A137.1	COMPLY WITH ANSI A137.3	COMPLY WITH ANSI A137.1
Wedging Wedging	C502	± 0.25% or ± 0.03 in	COMPLY WITH ANSI A137.1	COMPLY WITH ANSI A137.1	COMPLY WITH ANSI A137.3	COMPLY WITH ANSI A137.1
Chemical resistance	C650	As reported	UNAFFECTED	UNAFFECTED	UNAFFECTED	UNAFFECTED
Resistance to stain	C1378	As reported	UNAFFECTED	UNAFFECTED	UNAFFECTED	UNAFFECTED
Thickness	C499	Range: 0.04 in	COMPLY WITH ANSI A137.1	COMPLY WITH ANSI A137.1	COMPLY WITH ANSI A137.3	COMPLY WITH ANSI A137.1
Breaking strength	C648	250 lbf or greater	COMPLY WITH ANSI A137.1	COMPLY WITH ANSI A137.1	-	COMPLY WITH ANSI A137.1
	C1050	2000 lbf	-	-	COMPLY WITH ANSI A137.3	-
Module of Ropture	C1050	5000 psi	-	-	COMPLY WITH ANSI A137.3	-

- Be sure to use tiles belonging to the same caliber.
- Test results are available on request.
- The information provided can be subject to change. Please refer to Icusa.com for the latest, most accurate and up-to-date information.

















^{*} Average values referred to our production and related to the matt finish of the product.

** As far as values relating to the matt finish of the product and to tests carried out by certified external laboratories whose results are available upon reguest at Headoffice, we are willing to check the lot you are interested in purchasing.



Landmark Ceramics - UST, Inc. 1427 N. Main Street Mount Pleasant, TN 38474

Tel. 931.325.5700