



LANDMARK CERAMICS

NATURAL

"Natural" is a gathering of porcelain tile collections that are inspired by different natural stones. Amazing surfaces for floors and walls that recall the shades of the natural material enhancing architecture and design with character and intense elegance. The excellent technical characteristics of Landmark porcelain tile guarantees optimal performance in every intended use both residential and commercial.

A new landmark in the ceramic industry

Landmark ceramics is an American company, based in Tennessee that has set out to research, manufacture and sell top quality porcelain ceramics in North America. Technological innovation, market presence, attention to detail, the welfare of people and the environment, efficient service and a thorough product range make Landmark a new benchmark in the North American market for those who are looking for a reliable partner for any building and architecture project using US made top quality porcelain tiles.

Traditional architecture is the inspiration for a collection of porcelain stoneware with a slate effect, offering again the timeless beauty of the graphics based on the structure of cleft slate. Intense colors and natural surface finishes provide contemporary private and public spaces with the charm of past architectural styles and a new contemporary character.







LEARN MORE ABOUT

EVERYDAY Emotions

The Trek collection endows spaces with great personality, covering floors and walls with the expressive strength of the stone. Natural elegance and harmonious design come together, strengthened by the possibility of combining the different colors in the collection together.



PROJECT FLOOR DESIGN Trek Vulcan, Silver - 12"x24" WALL DESIGN Trek Silver Wall B - 12"x24"



Ŷ

On the surfaces, the slate effect is surprisingly realistic because of the graphic details and soft structure.

RURAL Memories

PROJECT FLOOR DESIGN Trek Vulcan, Silver - 12"x24" WALL DESIGN Trek Silver Wall B - 12"x24" True Contemporary White -8"x40"







SOPHISTICATED HOSPITALITY

The vibrant colors and materiality of Trek endow each place with elegance and charm, revealing the authentic soul of the rooms when covered. Spaces are given strong personality, where the visual strength of the mosaics and decorations is combined with the striking variation of tile patterns, giving an end result of great impact overall.

PROJECT

FLOOR DESIGN Trek Vulcan - 12"x24" WALL DESIGN Trek Vulcan, Anthracite - 12"x24" True Modern Grey - 8"x40" Trek Vulcan Mosaic A - 12"x12"





Ŷ

The decorative nature and visual impact of slate are enhanced by elegant patterns for the tiles.



STONE Design

PROJECT FLOOR DESIGN

Trek Vulcan - 12"x24" WALL DESIGN Trek Anthracite, Vulcan - 12"x24" Trek Vulcan Mosaic A - 12"x12" True Modern Grey - 8"x40"



WELLNESS SUGGESTIONS

The profound expressiveness of the stone instills peace in the room. The dialogue between the natural and material look of Trek on floor and walls and the presence of water endows surfaces with a sense of infinite relaxation and a welcoming and relaxing look to the spa.



PROJECT FLOOR DESIGN Trek Lead - 12"x24" WALL DESIGN Trek Lead Wall B - 12"x24" Trek Lead - 12"x24"

Ŷ

The authenticity and intensity of the slate effect, combined with other natural inspirations like wood, enable designers to combine different materials and confer expressiveness on the room.

> **PROJECT** FLOOR DESIGN Trek Lead - 12"x24"



IMPECCABLE **PERFORMANCE**

Trek combines the practicality, hygiene, durability and ease of cleaning of porcelain stoneware with aesthetic elegance and excellence, for rooms with floors and walls with slate-effect surfaces that always look clean and contemporary.



PROJECT FLOOR DESIGN

Trek Anthracite - 12"x24" Trek Mix Mosaic D - 12"x10" WALL DESIGN Trek Sand Wall B - 12"x24" Trek Sand - 12"x24" Trek Mix Mosaic D - 12"x10" True Classic Oak - 8"x40"

PERFECT **Blend**

The decorations mix different slate colors to produce original solutions for floors and walls using the elegant shape of the hexagon.

PROJECT

FLOOR DESIGN Trek Silver - 12"x24" Trek Mix Mosaic D - 12"x10" WALL DESIGN Trek Sand Wall B - 12"x24" Trek Sand - 12"x24" Trek Mix Mosaic D - 12"x10" True Classic Oak - 8"x40"



TIMELESS REFINEMENT


PROJECT

FLOOR DESIGN Trek Sand - 12"x24" WALL DESIGN Trek Sand Wall B - 12"x24" Trek Sand Mosaic A - 12"x12" Trek Sand - 12"x24" True Elegant Walnut - 8"x40"

The feeling of the structured surface of slate merges harmoniously with the wood effect giving a completely natural look.







0

The different shades of the pieces make the room look even more natural and produce interesting color variations on large surfaces.

PROJECT FLOOR DESIGN Trek Sand - 12"x24" WALL DESIGN Trek Sand Wall B - 12"x24" Trek Sand - 12"x24" True Elegant Walnut - 8"x40"

WELL-FINISHED **Details**

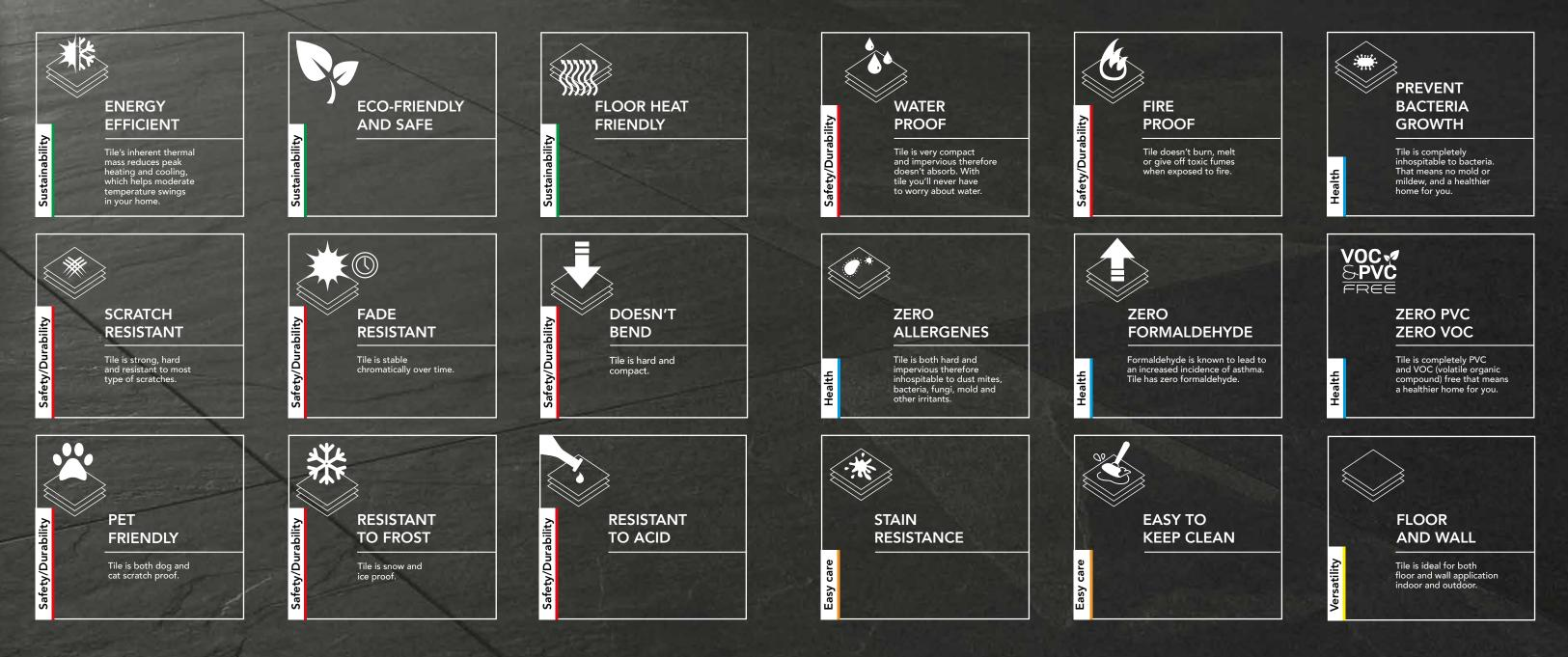






TREK COLORED BODY PORCELAIN TILE

MATT FINISH




FEATURES AND BENEFITS

TREK

COLORED BODY PORCELAIN TILE

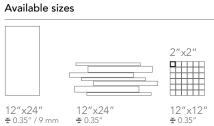
MATT FINISH



LEAD







Color shading



\$20%

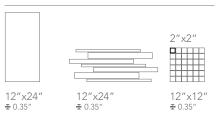
Available sizes



Color shading

V2

Available sizes




Color shading



ANTHRACITE





VULCAN

\$10%



This porcelain tile product is manufactured with a V2 shade variation. Remember that the amount of color as well as the texture of each piece may vary from tile to tile. Inspect the product immediately upon delivery and select tiles from many boxes during installation to minimize and blend any possible color difference.

Color Shading



MATT FINISH



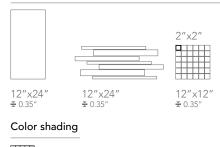
Available sizes



Color shading



Available sizes





The color of tiles printed in this catalog may differ from actual tiles. Tile color reproductions in this catalog are representative only. Slight tone and shade variations are inherent in porcelain tiles. Before selecting a color, we recommend that you contact your local representative, who will provide you with a sample piece of the requested tile.

TREK

MOSAICS

MATT FINISH

COLORED BODY PORCELAIN TILE



Silver Mosaic A 2"x2" 12"x12"





Anthracite Mosaic A 2"x2" 12"x12"




Lead

12"x12"

Mosaic A 2"x2"

Vulcan



Sand Mosaic A 2″x2″ 12"x12"



12″x12″ ≩ 0.35″ / 9 mm

Mosaic A 2"x2" 12″x12″



Trek Mix Mosaic D 3.15"x2.8" 12"x10"

Matches with

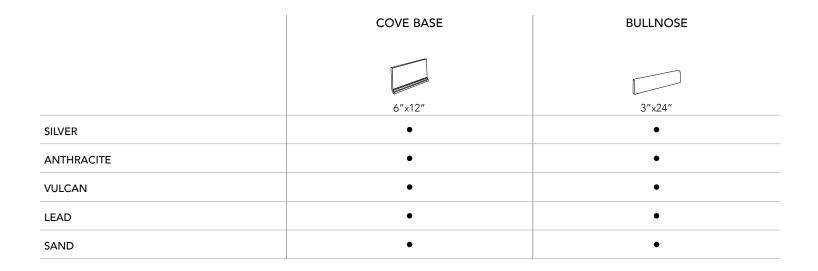






3.15"x2.8"






DECOR RANGE

MATT FINISH



Silver Wall B 12"x24"






Anthracite Wall B 12″x24″



Lead Wall B 12″x24″



Vulcan Wall B 12"x24"



Sand Wall B 12″x24″



12″x24″ ≩ 0.35″/ 9 mm



RECOMMENDED USE

Trek is recommended for indoor floors, walls, countertops, and outdoor walls in commercial and residential application. The use of Trek is not recommended for outdoor application or horizontal exterior surfaces. Landmark recommends an offset no greater than 30%, if a staggered pattern is required for tiles of 20" inches or longer.

CARE AND MAINTENANCE

Do not apply any wax or sealer to the product after installation. Regular cleaning is the best way to keep Trek tiles looking good. Use clean, hot water (add household cleaner for more aggressive cleaning). Rinse thoroughly and dry with a soft cloth to prevent water spots. Please visit Icusa.com. For further information regarding the care and maintenance of Landmark products.

WARRANTY

Landmark guarantees that its products will meet or exceed the performance specifications set out in ANSI A137.1- 2012 and in the performance specifications section of the Landmark general catalog. For more information, please visit our website at **lcusa.com**.



PHYSICAL PROPERTIES	TEST ASTM	NORTH AMERICAN STANDARD A137.1*	RESULTS
Water absorption *	C373	≤ 0.5%	COMPLY WITH ANSI A137.1
DCOF Average dynamic coefficient of friction **	ANSI A.326.3	As reported	IW - Interior, Wet
Resistance to freeze/thaw cycling *	C1026	As reported	RESISTANT
Warpage (edge)	C485	Warpage \pm 0.4% or \pm 0.05 in	COMPLY WITH ANSI A137.1
Warpage (diagonal)	C485	Warpage \pm 0.4% or \pm 0.07 in	COMPLY WITH ANSI A137.1
Wedging	C502	± 0.25% or ± 0.03 in	COMPLY WITH ANSI A137.1
Chemical resistance	C650	As reported	UNAFFECTED
Breaking strength	C648	250 lbf or greater	COMPLY WITH ANSI A137.1
Thickness	C499	Range: 0.04 in	COMPLY WITH ANSI A137.1

- * Average values referred to our production and related to the matt finish of the product.
- we are willing to check the lot you are interested in purchasing.
- Be sure to use tiles belonging to the same caliber.
- Test results are available on request.
- Landmark tiles can be slippery when wet. We recommend to make sure that the surface is always dry.



** As far as values relating to the matt finish of the product and to tests carried out by certified external laboratories whose results are available upon request at Headoffice,

- The information provided can be subject to change. Please refer to lcusa.com for the latest, most accurate and up-to-date information.





Landmark Ceramics - UST, Inc. 1427 N. Main Street Mount Pleasant, TN 38474

Tel. 931.325.5700

www.lcusa.com

LEARN MORE ABOUT

